Environmental Cleaning and Disinfection for Community Facilities

Objective

Describe basic principles of cleaning and disinfection

When to use cleaning or disinfection

How to perform cleaning and disinfection of facilities

Environmental cleaning resources

COVID-19

- COVID-19 is a virus spread mainly by coughing, sneezing or direct contact with a sick person, or with surfaces they have recently touched.
- These droplets are large and can travel up to 2 meters, landing on objects and surfaces around the person. People then catch COVID-19 by touching these objects or surfaces, then touching their eyes, nose or mouth.

How do we control the spread within our facilities

- Performing hand hygiene
- Respiratory Etiquette (Cover coughs and sneezes with tissue or cough into flexed arm)
- Wearing appropriate personal protective equipment (PPE)
- Do effective ENVIRONMENTAL CLEANING

How long does the virus survive on surfaces?

- It is not certain how long this virus survives on surfaces, but it seems to behave like other coronaviruses.
- Studies suggest that coronaviruses (including preliminary information on the COVID-19 virus) may persist on surfaces for a few hours or up to several days.

This is dependent on:

- Surface type
- Temperature
- Humidity
- If you think a surface may be contaminated easy or is know to be contaminated, clean then disinfect it frequently

Reference: World Health Organization (March 9, 2020). Q&A on coronaviruses (COVID-19). Retrieved from https://www.who.int/news-room/q-a-detail/q-a-coronaviruses

Developing an Environmental Cleaning and Disinfection Program

An environmental cleaning program describes the set of policies, procedures and interventions in which to ensure consistent cleaning and disinfection within a facility

- Identification of Equipment and General Patient Areas
- Supplies and equipment for environmental cleaning
 - Cleaning and disinfection products, mops, brooms, vacuums, and cloths
- General cleaning techniques for all equipment and areas
- Personal Protective Equipment required (based on manufacturer's or additional precautions)
- Person/Staff Responsible
- Determine minimum cleaning frequency

Develop templates for records to verify completion

• Ensure provide training to all cleaning staff on how to implement the Cleaning and Disinfection program based on the standards and protocols set.

Facility Specific Standards and Protocols

- a. Define roles and responsibilities (e.g. the assignment of cleaning tasks/specific equipment) for a specific area.
- b. Ensure non-environmental services cleaning staff have necessary supplies (e.g. ready-to-use disinfectant wipes, pre-mixed disinfectant solution, buckets, and cloths) to perform urgent cleaning tasks after hours.
- c. Define regular cleaning and disinfection tasks and those performed on an as needed basis.
- d. Include a method to differentiate clean items from soiled items.
- e. Designate separate areas for handling/storing clean and soiled items.
- f. Choose cleanable materials and finishes that are smooth, non-porous, water resistant, durable, and compatible with facility cleaning and disinfection products.
- g. Include a process for identifying and reporting damaged (e.g. scratched, chipped, or torn) surfaces that impair effective cleaning and removing them from service.

Factors that impact recommended cleaning frequencies

- a. Frequency of touch
- b. Likelihood of contamination based on usual or expected activities
- c. Patient population.
 - Areas are classified as very high, high, moderate, and low risk depending on patient population, activities being performed and microbial load.
- d. Level of communicable disease activity (e.g. outbreak):
 - Increase the frequency of cleaning and disinfection of high touch surfaces
 - Clean and disinfect the room and equipment when a patient is taken off Additional Precautions (unless Additional Precautions removed because patient tested negative and has no positive history).
 - Clean and disinfect all affected areas at the end of the outbreak.

Environmental Cleaning and Disinfection Methods

Cleaning

Cleaning is the physical removal of visible soiling (e.g., dust, soil, blood, mucus). Cleaning removes, rather than kills, viruses and bacteria. It is done with water, detergents, and steady friction with a clean cleaning cloth/towel/mop.

Cleaning for COVID-19 virus is the same as for other common viruses. In general, cleaning should be done whenever surfaces are visibly soiled.

Surfaces must first be cleaned prior to disinfection (2 step process).

Source: AHS (July 2019). Guidelines for Outbreak Prevention, Control and Management in Supportive Living and Home Living Sites

Cleaning

There is a lack of specific evidence for the effectiveness of specific cleaning products against COVID-19.

For this reason:

- Enhanced environmental cleaning using facility approved reagents is recommended. The thoroughness of cleaning is more important
- Equipment should be cleaned and disinfected only with products and procedures outlined in the manufacturer's directions for that equipment.

Source: AHS (July 2019). Guidelines for Outbreak Prevention, Control and Management in Supportive Living and Home Living Sites

Disinfection

Disinfection is the inactivation (killing) of disease producing microorganisms (viruses and bacteria) through wetting of a surface with a ready-to-use disinfectant wipe or cloth saturated with a disinfectant solution prepared according to the manufacturer's instructions for use. This is most effective after surfaces are cleaned. A disinfectant is only applied to objects; never on the human body. To achieve disinfection, the surface must stay wet for the manufacturer's recommended contact time.

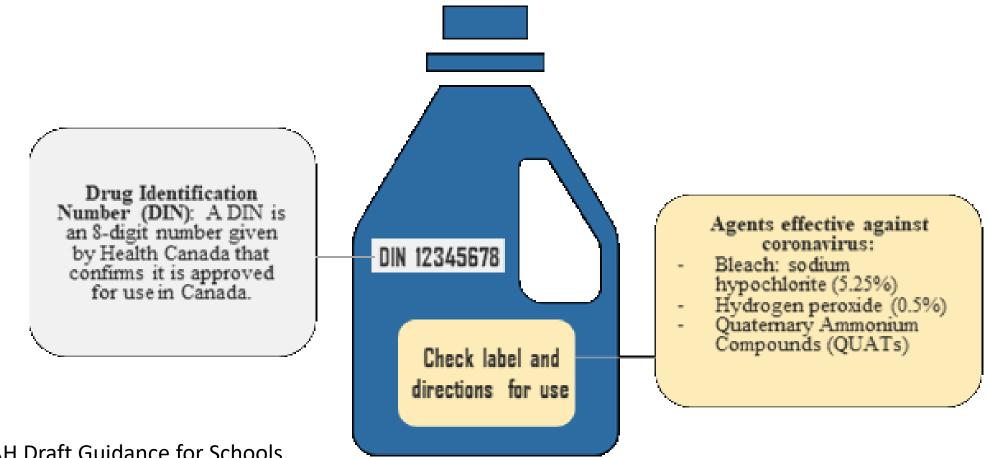
- Disinfectants to be used in healthcare facilities are products that are:
 - approved by Health Canada
 - and have a Drug Identification Number or DIN
- If the disinfectant product used has cleaning properties (detergent/disinfectant) it may be used for both steps. Follow manufacturer's directions for use.

*** Most household products are not approved to be used in healthcare facilities. AHS (June 2017). Best Practice Guidelines: IPC PRINCIPLES FOR ENVIRONMENTAL CLEANING AND DISINFECTION

Disinfection

- Public facilities should have existing policies to disinfect high-touch surfaces at least once per day; if not, these should be developed.
- Consider more frequent disinfection whenever respiratory illnesses are circulating in the facility.
- As well, additional disinfection should occur in any settings occupied by a symptomatic individual and at risk of COVID-19.

Choosing a disinfectant



AH Draft Guidance for Schools.

Cleaning and Disinfection Product Label Checklist

DIN number

- Product name is clearly labelled
- Quantitative statement of ingredients (how much of the active ingredients)
- □ Intended use
- Area and site of use
- Directions for use, including compatible surfaces/instruments

- Dilution procedure, if required
- □ Mode of application
- U Wet contact time
- □ Rinsing instructions, if required
- **Temperature for use and storage**
- Appropriate precautionary symbols and statements
- □ First aid instructions

Low Level Disinfectants

Low level disinfectants are effective at killing vegetative (alive and reproducing) bacteria and enveloped viruses (additional protective surface).

They are used on non-critical items such as work surfaces, countertops, and other environmental surfaces.

They are often found in common household cleaning products, with one of the following active ingredients:

- Quaternary ammonium (eg.) Lysol
- Phenols *not to be used in nurseries or on toys (eg.) Pinesol
- 100 ppm chlorine solution = ½ tsp 5.25% household bleach per one litre of water (eg.) Chlorox liquid bleach
- 0.5% Accelerated Hydrogen Peroxide

ISC (March 2020) Cleaning and Disinfection Guide for Health Care Facilities

Intermediate Level Disinfectants

Intermediate level disinfectants are effective for killing vegetative bacteria, enveloped viruses, and fungi (yeasts and mould).

They are typically used on non-critical items such as work surfaces.

Examples include:

- 5000 ppm chlorine solution = 1 part 5.25% household bleach to 9 parts water
- 70-95% Alcohol solution
- CaviWipes

High Level Disinfectants

High level disinfectants are effective at killing vegetative bacteria, enveloped and non-enveloped viruses, fungi and mycobacteria. They *are not* effective at killing spores (highly resistant dormant structure).

They are used for semi-critical and critical items, such as surgical tools/equipment, and are not used for general cleaning purposes.

Examples include:

- >2% Gluteraldehyde
- 6% Hydrogen peroxide

ISC (March 2020) Cleaning and Disinfection Guide for Health Care Facilities

Concentration Verification

The concentration of the disinfectant influences its effectiveness. Therefore it is important to verify the concentration with test strips following mixing the solution and prior to use.

- 1. Ensure the strips are for the disinfectant used
- 2. Use the strips to ensure the desired concentration is reached.
- 3. Mix a new solution if concentration is inadequate
- 4. Keep away from water and sunlight





Disinfection for COVID-19 in Healthcare Facilities

CLEANING AGENTS AND DISINFECTANTS USED IN HEALTHCARE FACILITIES

- 1. MUST HAVE A DIN (DRUG IDENTIFICATION NUMBER)
- 2. LABELLED AS A BROAD-SPECTRUM VIRUCIDE
- 3. MAKE SURE TO FOLLOW THE DIRECTIONS ON THE LABEL

Where to Clean and Disinfect: High Touch Surfaces

Conduct frequent cleaning and disinfection of high touch surfaces within the facility.

- Light Switches
- Call Bells
- Toilets
- Sinks/Taps/faucets
- Water coolers
- Door knobs/handles

- Tables/Chairs
- Phones
- Computers
- Handrails
- Countertops

- Examining tables
- Baby weigh scales
- Baby change tables
- Beds, Bedrails
- Cribs

• Common areas such as dining areas, lounges, recreational areas, at least twice daily and when soiled.

Reference: PHAC (March 2020) Infection prevention and control for coronavirus disease (COVID-19): Interim guidance for acute healthcare settings

When to Clean and Disinfect for COVID-19

- Equipment should be cleaned and disinfected after every use.
- High touch surfaces should be cleaned and disinfected a least twice daily and when soiled.
- Any equipment (e.g. commodes, blood pressure cuffs, thermometers) that is shared between residents should be cleaned and disinfected before moving from one resident to another.
- Any equipment that is shared between residents should be cleaned and disinfected before moving from one resident to another.
- Clean the entire room/bed space area, including all touch surfaces (e.g. overhead table, grab bars, hand rails) when someone who is suspected or confirmed for COVID-19 has moved.

Source: BCCDC Infection Prevention and Control for Novel Coronavirus (COVID-19): Interim Guidance for Long Term Care and Assisted Living Facilities http://www.bccdc.ca/Health-Info-Site/Documents/COVID19 LongTermCareAssisted Living pdf

Where to Clean and Disinfect: Cleaning upholstered furniture, rugs or carpets

Clean and disinfect when:

- Contaminated with emesis or stool, but may be difficult to clean and disinfect completely.
 - Consult manufacturer's recommendations for cleaning and disinfection of these surfaces.
- If appropriate manufacturer's recommendations are not available, consult Public Health.

****Consider discarding items that cannot be appropriately cleaned/disinfected, when possible/appropriate.

Reference: AHS (July 2019). Guidelines for Outbreak Prevention, Control and Management in Supportive Living and Home Living Sites

What to Clean: Linens, Clothing and other items to be Laundered

- Discard all disposable client/resident-care items and laundering unused linens (e.g., towels, sheets) from client/resident rooms when the isolation precautions have been removed.
- Do not shake dirty laundry; this minimizes the possibility of dispersing virus through the air.
- Wash items as appropriate in accordance with the manufacturer's instructions.
 - Use the warmest appropriate water setting for the items
 - Dry items completely. Dirty laundry that has been in contact with an ill person can be washed with other people's items.
- Clean and disinfect hampers or other carts for transporting laundry according to guidance for surfaces.
- Privacy curtains should be changed if visibly soiled.

Reference: AHS (July 2019). Guidelines for Outbreak Prevention, Control and Management in Supportive Living and Home Living Sites

Personal Protective Equipment (PPE) for Cleaning Staff

Cleaning staff should wear PPE indicated by the manufacturer of the cleaning/disinfection agent

- PPE should be compatible with the disinfectant products being used.
- Remove ALL PPE carefully after cleaning a room to avoid contamination of the wearer and the surrounding area. Use AHS Donning and Doffing posters as a guide.

ALL PPE must be removed after cleaning a room or area occupied by ill persons.

Cleaning staff and others should perform hand hygiene before donning and after doffing PPE:

- Wash with **soap and water for 20 seconds** especially when visibly soiled.
- If hands are not visibly dirty, use **alcohol-based hand rub**

Cleaning staff should immediately report breaches in PPE (e.g., tear in gloves) or any potential exposures to their supervisor.

Reference: CDC (March 2020) Coronavirus Disease 2019 9COVID-19) Environmental Cleaning and Disinfection Recommendations

COVID-19 Additional Precautions

The following signage should be visible on entry to the client room if a client is suspected or confirmed of COVID-19.

- Always remove ALL PPE carefully after cleaning a room to avoid contamination of the wearer and the surrounding area.
- Use Donning and Doffing posters as a guide. (on One Health)

CONTACT & DROPLET PRECAUTIONS







STAFF AND VISITORS

PATIENTS UPON LEAVING ROOM



PLEASE CHECK WITH NURSING STAFF BEFORE

VISITORS TO WEAR FACIAL PROTECTION IN ROOM.

ENTERING ROOM

GOWN AND GLOVES IF ASSISTING WITH CARE.

VISITORS:

(FOR ESSENTIAL PURPOSES ONLY)

(PROCEDURE MASK, CLEAN GOWN) CLOTHES AND HANDS

Influenza A or B (confirmed or suspected) + Aerosol Generating Medical Procedure (AGMP = N95 Respirator + eye protection

> SINGLE ROOM RECOMMENDED WITH DEDICATED EQUIPMENT

April 2018

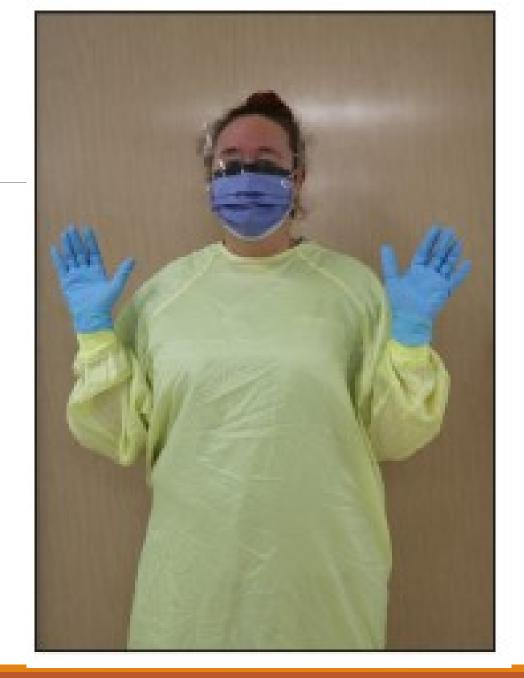


PPE for Cleaning Staff for COVID-19

Contact & Droplet Precautions

Required PPE

- Gown
- Gloves (non-sterile)
- Facial Protection
 - Procedure mask
 - Eye protection Goggles, face shield, or visor



Cleaning and Disinfection Supplies

Gather the necessary supplies

- a. Cleaning cart equipped with cleaning supplies
- b. Cleaner and/or disinfectant solutions and/or ready-to-use wipes
 - Prepare solution as indicated by manufacturer instructions
 - Verify concentration with recommended test strips
 - Where a disinfectant claims to have both cleaning and disinfecting properties, the product may be used for both steps (following manufacturer's instructions)
- c. Bucket with wringer
- d. Adequate supply of cleaning cloths
- e. Plastic bag/container for dirty cloths
- f. Non-abrasive scrubber

Cleaning Steps for COVID-19

Identify if Additional Precautions are needed. Signage will be posted on the door.

- 1. Perform hand hygiene
- 2. Wear appropriate PPE (gloves, gown, face protection (goggles and procedure masks) before entering the room
 - Use AHS Putting on (Donning) PPE procedure.
- 3. Clean room: "high to low", "walls to center", "clean to dirty"
 - Start by door, move clockwise around room to clean
 - Toilet rooms should be cleaned last
 - Spot clean walls, baseboards and windows
 - Clean Damp wipe wall-attached items such as intercom, blood pressure machine, dispensers, and window ledges

Cleaning Steps for COVID-19

- 4. Change cloths/mop heads when:
 - Visibly soiled.
 - No longer wet enough to moisten surfaces.
 - Moving from a dirty area to a clean area.
 - Exiting a patient room under Additional Precautions.
- 5. Clean and Disinfect all high-touch surfaces
 - Change cleaning cloth frequently
- 6. Wipe all horizontal surfaces in room including counters, tables, and chairs.
- 7. Remove PPE before leaving the area or client care space
 - Use AHS Putting on (Donning) and Taking off (Doffing) PPE procedure.
- 8. Perform hand hygiene.

Reference: Health Canada (2016) Environmental Cleaning Module

Important considerations:

- Select the correct product for the intended task (e.g. cleaning or disinfecting)
- Use approved cleaning solutions and disinfectants
- Check the expiry date prior to use
- The presence of organic soil reduces the effectiveness of disinfectants. Use a two-step process for surfaces that are visibly soiled. Use one wipe to clean and another wipe to disinfect.
- Store all disinfectants out of the reach of children and confused individuals
- Ensure manufacturer's recommended wet-contact time is achieved for proper disinfection
- Cleaning and disinfecting products must have a Safety Data Sheet (SDS) for staff to refer to at all times and labels must be clearly marked
- Wear Personal Protective Equipment (PPE) as required for cleaning and disinfecting
- Do not use two different types of cleaning/disinfecting products on the same equipment/environmental surface as the chemicals may react with each other
 - (e.g. accelerated hydrogen peroxide products and quaternary ammonia products)

Reference: AHS (July 2019). Guidelines for Outbreak Prevention, Control and Management in Supportive Living and Home Living Sites

Environmental Cleaning Resources

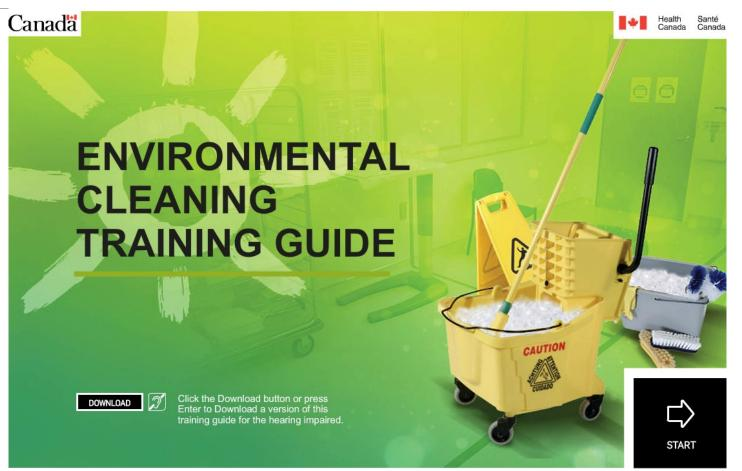
Cleaning and Disinfection Guide for Health Care Facilities

Surface Object		Procedure	Frequency	Disinfectant Type
Claric Partient Care Spaces: - Recanding tables - Body weigh scales - Body Scharge tables - Body Scharge tables - Body Scharge tables - Call Sells	 Rines with Disinfect 	th a hospital grade detergent solution or trips th trans, clean states. 1 with a low level disinfectant as per neer's instructions.	Estress. patients and when visibly solled	
High Tauch Iterfaces: - Tolen - Islady Taps Taucets - Weber conten - Dear incole handles - Dear incole handles - Connectory - Tables Chain - Phones Computers - Other common items Tays should be non- provue and nor plenh + Tays should be removed status	4. Allere to	air dry.	Daily and or shan visibly solled	Laur level 'ydraedo nee to de anee' en ayr
 Walls Withdows Blinds Curtains 		th a hospital grade detergent solution. hould be laundered	Monthly ar when selled	No distafaction required
 Nos Absorbest: Floors 	- Clean tri	th a hospital grade detergent solution	Daily and or when visibly solled	No distafaction required
 Carpen Upholomy (seller) 		and mean clean as necessary accum equipped with HEPA filtration	Daily and or when visibly solled	No distafaction required
Laundry	- Linear u require p - Lauder	liness using description and day on the high her- tiled with large quantities of organic material re-treating to remove the material, hearing vocked liness segmately and add blead larget materials.	After sack	_
	4	r of the above surfaces or objects, refer to y leasing and disinfection instructions, araw in Charge or Environmental I	-	
effectiveness against t Please consult ++ CLEANING AGENTS	to specific argu- with your Na AND DISIN	mental cleaning and disinfection with a data mism is required. Increasing the disinfects area in Charge or Environmental P FECTANTS USED IN HEALTHCAP	at level may also be "ablic Health O E FACILITIES	ficer. MUST HAVE A
	E SURE TO F	IMBER) AND LABELLED AS BRO OLLOW THE DIRECTIONS ON TO Disinfectant Classifications		VIRUCIDE.
Law Level		Intermediate Level	Repl	
Low level disinferrants are el kolling vegetative buctaria any viruses. They are used on non-critical	l eonaloped	effective for killing vepstative bectaria, enroloped viruses, and fangi.	High level distafect at killing vegetative enveloped and non- viruses, fungi and a Theo are not effect	i bactaria, anvalopad ayushactaria.
work surfaces, countertops, a environmental surfaces.		tions such as work surfaces.	sporss.	
They are often found in come cleaning products, with one of following active ingredients: • Quaternary associates (f the (eg.) Lynal	Examples include: • 5000 gpm chlorine solution = 1 part 5.25% incusehold bleach to 9 parts water	They are used for a critical iteras, each tools/equipment, an pamenal cleaning pr	as corpical al are not used for
 Plannois "nor to de uned" on styr (ag.) Pinesol 100 ppm chlorine soletis 5,27% homeshold blan 	en = 11 top	70-93% Alcohol CaviWipes	Examples include: • >2% Obtersil • d% Hydrogen	

Law Level	Intermediate Level	High Level		
Low level disinfectants are effective at	Intermediate level disinfectants are	High level disinfectants are effective		
killing vepstative bacteris and enveloped	effective for killing vegetative bectaria,	at killing vegetative bacteria,		
Vituses.	enveloped viruses, and fingi.	enveloped and non-enveloped		
		viruses, fungi and myurbacteria.		
They are used on non-critical items such as	They are typically used on non-critical	They are not effective at killing		
week surfaces, countertops, and other	tions such as work surfaces.	sporse.		
environmental surfaces.				
		They are used for semi-critical and		
They are often found in common household	Examples include:	critical beau, such as surgical		
cleaning products, with one of the	 5000 ppm chiorine solution = 1 	tools equipment, and are not used for		
following active ingredients:	part 5.25% household bleach to 9	general cleaning purposes.		
 Quaternary annoulum (eg.) Lyrol 	parts water			
 Plassols "sonte de uned in surreniet er 	 70-99% Alcohol 	Examples include:		
an syr (ag.) Pizerol	 CaviWipes 	 >2% Obtaraldahyda 		
 100 ppm chlorine solution = 1i top 		 6% Hydrogan paratida 		
5.20% household blauch per one litre				
of water (eg.) Chiapap Jupuid bleach				
 0.5% Accelerated Workrogen Peronide 				
	nafacturar's instructions for disinfectan			
	bout the handling and use of disinfectants	please contact your		
Earlie	unmental Public Health Officer (EP250)			
Edmonton (700) 495-4409				
	Colory, (183) 289-3939			

Environmental Cleaning Training Guide

- In 2016, each health centre received a USB stick with the training guide on it.
- The complete training guide is now posted on OneHealth



Environmental Cleaning

 The Environmental Cleaning Training Guide can be found in this section

	OUR PEOPLE, OUR HEALTH				
ome Community Health Forms Alberta Region R	Resource Library Calendars WebMail				
Home 🖸 Coronavirus	💽 Stephanie.Amoah 🛛 🙀 LOGOUT				
urrent Situation	•				
A pneumonia outbreak, now known to be caused by a novel (new) coronavirus, was identified in Wuhan, China on December 31, 2019. The World Health Organization (WHO) has declared the virus a public health emergency. The current overall risk to Albertans is still considered low by medical experts.					
eneral Community Information & Resources	Health Centre Staff In mation & Resources				
or current information and resources on novel coronavirus (COVID- e following websites, which are being regularly maintained and up					
uation unfolds.	Information for AHS Staff & Health Professionals				
berta Health – <u>Coronavirus info for Albertans</u>	Includes novel coronavirus (COVID-19) FAQs for AHS Staff				
lberta Health Services – <u>novel coronavirus (COVID-19)</u>	FNIHB-AB Infection Control Guidelines: Community Health				
cludes novel coronavirus (COVID-19) FAQs for Public	Environmental Services Training Guide				
ublic Health Agency of Canada – <u>2019 novel coronavirus: Outl</u> <u>odate</u>	break This computer-based training tool is for managers or supervisors of Environmental Services to use as a resource when training their staff on cleaning healthcare facilities. In the context of First Nations communities,				
orld Health Organization: <u>Novel coronavirus (2019-nCoV)</u>	healthcare facilities include health centers, health clinics, hospitals, nursing stations and treatment centers.				
COVID-19 Video ohns Hopkins University Interactive Dashboard – <u>Coronavirus</u> Iobal Cases	ACOVID-19 Janitorial Module - This link is the complete manual with all the modules included. You can print the modules individually as you go through the course.				
teps Community Members Can Take	AHS How to Hand Wash Sign				
help protect against all respiratory illnesses, including the flu and					

Where can I find up-to-date information about COVID-19?

Information on COVID-19 changes quickly and is updated frequently. For the most up-to-date information, visit one of the following websites:

One Health Alberta – Coronavirus Page

Alberta Health https://www.alberta.ca/coronavirus-info-for-albertans.aspx

Alberta Health Services <u>https://www.albertahealthservices.ca/topics/Page16944.aspx</u>

Pubic Health Agency of Canada

https://www.canada.ca/en/public-health/services/diseases/2019-novel-coronavirus-infection.html

World Health Organization https://www.who.int/emergencies/diseases/novel-coronavirus-2019

Follow Canada's Chief Public Health Officer, Dr. Theresa Tam, on Twitter at @CPHO Canada

Additional Resources for Long Term Care

Alberta Health Services. (July 2020). Guidelines for Outbreak Prevention, Control and Management in Supportive Living and Home Living Sites: Applicable to Lodges, Retirement Residences & Designated Supportive Living Sites **Information for People Visiting Residents and Patients during Pandemic**

https://www.albertahealthservices.ca/assets/healthinfo/ipc/hi-ipc-covid19-infosht-visiting-pts-pandemic.pdf

BCCDC Infection Prevention and Control for Novel Coronavirus (COVID-19): Interim Guidance for Long Term Care and Assisted Living Facilities <u>http://www.bccdc.ca/Health-Info-Site/Documents/COVID19_LongTermCareAssistedLiving.pdf</u>

Visitor and Volunteer Screening Questionnaire

https://www.albertahealthservices.ca/assets/info/ppih/if-ppih-visitor-guidance-continuing-care-and-congregate-living.pdf

Poster – Congregate Living Settings /Continuing Care https://www.albertahealthservices.ca/assets/info/ppih/if-ppih-covid-19-translated-congregate-living-settings.pdf

Poster – Visitor Alert

https://www.albertahealthservices.ca/assets/info/ppih/if-ppih-covid-community-facility-poster.pdf

There is also information at this link for **visiting people in the hospital**: <u>https://www.albertahealthservices.ca/topics/Page17001.aspx#hospital</u>

Questions??